

Technical Information – Product Data Sheet

November 2010a

Product Description:

Unlike traditional metal screw stud applications, this product will not snag clothing or deteriorate from exposure to sunlight, sand and dirt. Plus, its unique dome shape enables it to be walked on without causing pain. What's even more amazing about the snap component is how it is secured to surfaces. On the underside of the plastic body is a pad of 3M™, VHB™ acrylic conformable foam adhesive that enables the snap to adhere to surfaces without having to drill a hole

General Features:

- Body is made of POM Auto grade UV inhibitor
- Adhesive is a 3M™VHB™ acrylic conformable foam well suited for attaching to:
 - Metals
 - Glass
 - PVC
 - Plastics
- It is compatible with all Major Snap Brands that meet Mil Spec 10884 (MS27980 Style 2)
- The fastener does not penetrate a substrate
- Is available in a selection of resins and VHB adhesives for different applications.

Marine Features:

- Attaches to boat surface with adhesive. No hole!
- Tested by marine canvas professionals
- Withstand pressures 0.6 to 1.0 bar for 5 minutes
- It is very forgiving of DIY'ers
- The Rigid Dome Base Style:
 - The Rigid Dome Style contains a rigid base for flat surfaces for carpet or canvas applications
 - When used on carpet applications, the Dome profile for socket and stud can be walked on with no foot pain
 - Has a grooved design for easy cleaning
- The Flexible Base Style:
 - The Flexible base conforms to surfaces above the capability of the Rigid Dome Base Style.

Benefits:

- Provides secure attachment without damaging surface.
- Misplacements can be easily corrected.
- It is documented performance adhesive for marine use.
- Will conform to marine non-slip deck patterns
- Contains the same plastic used by auto makers for internal & external applications.
- Will not corrode, discolor or crack
- Does not require a tool to install.
- Won't hurt to walk or sit on.
- Instills confidence in using the best new snap idea in years.
- Can even be used over existing screw holes without leaking.
- Can be used on thin wall boats or RIB's.



Technical Information – Product Data Sheet

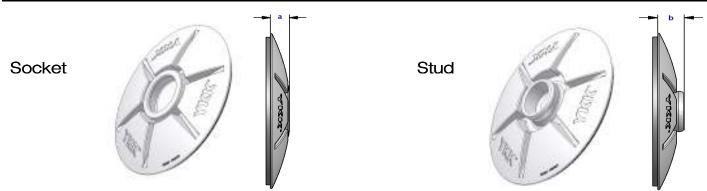
November 2010a

Note: All SNAD™ snaps should be thoroughly evaluated by the end user under actual use conditions with intended substrates to determine whether a specific SNAD™ adhesive is fit for a particular purpose and suitable for a user's method of application, this is true especially if the expected use involves extreme environmental conditions or high static shear (dead load) stress.

SNAD™ Adhesive Snap Specifications:

- Rigid Dome Base

			SNAD™	RIGID BASE		3М™ VНВ™ Таре			Overall Height		
Size	Style	Type	UB Number	Diameter	Material	UV Stabilized	Number	Color	Thickness	а	b
SK-50	Socket	Dame	PG1	40MM (1.57in)	Polyacetal	V	*4900	Gray	1.1MM (0.045 in)	5.5MM (0.22 in)	6.5 MM (0.26 in)
SK-50	Stud	Dome	PG3	40MM (1.57in)		Yes					



3M™, VHB™ Tape Family Description:

*4900 This family utilizes multi-purpose, acrylic adhesive on both sides of conformable foam. The adhesive provides excellent adhesion to a broad range of high and medium surface energy substrates including metals, glass, and a wide variety of plastics, as well as plasticized vinyl. The conformable foam provides good contact even with mismatched substrates. See the "Typical SNAD™ Adhesive Performance" section.



Technical Information – Product Data Sheet


November 2010a

SNAD™ Adhesive Snap Specifications:

The 25MM Diameter has a smaller footprint area and also may be required where application surfaces that are non-conforming beyond the capability of the Rigid Dome Base Style

- Flexible Base

			SNAD™		FLEXIBLE BASE		3M™ VHB™ Tape			Overall Height		
Size	Style	Type	UB Number	Diameter	Material	UV Stabilized	Number	Color	Thickness	С	d	е
SK-50	Socket	Flavilala	QR8	25.4MM (1.00 in)	in)		* 4000		1.1MM	8 MM	4 MM	00 MM
SK-50	Stud	Flexible	QL7	25.4MM (1.00 in)	Silicone	Yes	*4900	Gray	(0.045in)	(0.32 in)	(0.16 in)	(0.00 in)





3M™, VHB™ Tape Family Description:

*4900 This family utilizes multi-purpose, acrylic adhesive on both sides of conformable foam. The adhesive provides excellent adhesion to a broad range of high and medium surface energy substrates including metals, glass, and a wide variety of plastics, as well as plasticized vinyl. The conformable foam provides good contact even with mismatched substrates. See the "Typical SNAD™ Adhesive Performance" section.



Technical Information – Product Data Sheet

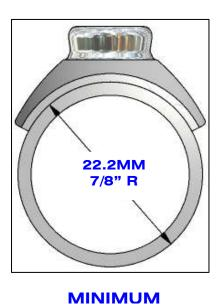
November 2010a

SNAD™ Adhesive Snap Specifications:

- Flexible Body - Application Recommendations & Considerations:

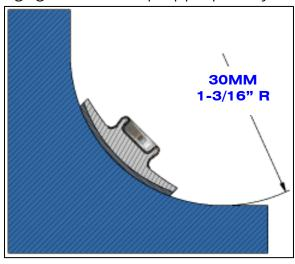
Minimum EXTERNAL Radius

- Allowance for Proper Adhesion



Minimum INTERNAL Radius

- Allowance for Female Socket Body to engage and unsnap appropriately



MINIMUM

$SNAD^{TM}$ - Adhesive Attached Snap System



Technical Information – Product Data Sheet

November 2010a

Typical SNAD™ Performance Characteristics:

Tension	lbs.	Newton		
LIGHT	0-10	0-46		
STANDARD	11-20	49-89		

Tension	lbs.	Newton
HARD	21-30	93-133
EXTRA HARD	30 >	138 >

	Sn	ap Tens	ion – Rigid Dom	e Base T	vpe:	STANDAF	RD 11-20 4	49-89	EXTRA HARD 3	0 > 138 >
				SNAD™		Stud		UB	Direct Snap On	Peel UnSnap
Size	Style		Туре	UB Number	Size	*Tension	Material	Number	Action (1)	Action (2)
					SX-700	STD	SSTL	904	EXTRA HARD	STANDARD
					SK-50	STD	SSTL or BR	AH7	EXTRA HARD	STANDARD
			12		SK-70	STD	BRASS	D63	EXTRA HARD	STANDARD
SK-50	Socket	Dome	DOT	PG1	SP -75	HARD	POLY	ET8/Q17	HARD	LIGHT
	SN-30 Socket Dome			SNAD FLEXIBLE	STD	SSTL	QL7	EXTRA HARD	STANDARD	
					SNAD DOME					
					Brand X		AV	AILABLE BY	REQUEST	
_						Socket				
					SX-700	STD	BR/BR	746	LIGHT	LIGHT
					SK-50	STD	BR/BR NIPLT	K85	STANDARD	LIGHT
			1		SK-50	HARD- MIL	SSTL/PBZ	АНЗ	STANDARD	LIGHT
			100 11		SK-70	STD	BR/BR	D65	STANDARD	LIGHT
SK-50	Stud	Dome	Dome	PG3	SP -75	HARD	POLY	Q14/ET6	HARD	STANDARD
					SNAD DOME	PG1 IS NOT COMPATIBLE				
					SNAD FLEXIBLE		QR	B IS NOT CO	MPATIBLE	
					Brand X		AV	AILABLE BY	REQUEST	

The Stud & Socket ***Tension** column is the typical identification action value with a post or SX attached stud or socket, not with SNAD™ components. The SNAD™ typical actions with these components are listed in the columns marked (1) & (2)

$SNAD^{TM}$ - Adhesive Attached Snap System



Technical Information – Product Data Sheet

November 2010a

Typical SNAD™ Performance Characteristics:

Snap Tension - Flexible Base Type:

Tension	lbs.	Newton		
LIGHT	0-10	0-46		
STANDARD	11-20	49-89		

Tension	lbs.	Newton
HARD	21-30	93-133
EXTRA HARD	30 >	138 >

				SNAD™		Stud		UB	Direct Snap On	Peel UnSnap
Size	Style		Туре	UB Number	Size	*Tension	Material	Number	Action (1)	Action (2)
					SX-700	STD	SSTL	904	To be tested	To be tested
					SK-50	STD	SSTL or BR	AH7	To be tested	To be tested
SK-50 Socket Flex				SK-70	STD	BRASS	D63	To be tested	To be tested	
	Flexible		QR8	SP -75	HARD	POLY	ET8/Q17	To be tested	To be tested	
			Albie		SNAD FLEXIBLE	STD	SSTL	QL7	To be tested	To be tested
					SNAD DOME					
					Brand X		AV	AILABLE BY	REQUEST	
						Socket				
					SX-700	STD	BR/BR	746	LIGHT	LIGHT
					SK-50	STD	BR/BR NIPLT	K85	STANDARD	LIGHT
					SK-50	HARD- MIL	SSTL/PBZ	АНЗ	STANDARD	STANDARD
SK-50	Stud	Flexible		QL7	SK-70	STD	BR/BR	D65	STANDARD	LIGHT
					SP -75	HARD	POLY	Q14/ET6	STANDARD	LIGHT
					SNAD DOME	HARD	POLY	PG1		
					Brand X		AV	AILABLE BY	REQUEST	

The Stud & Socket ***Tension** column is the typical identification action value with a post or SX attached stud or socket, not with SNAD™ components. The SNAD™ typical actions with these components are listed in the columns marked (1) & (2)



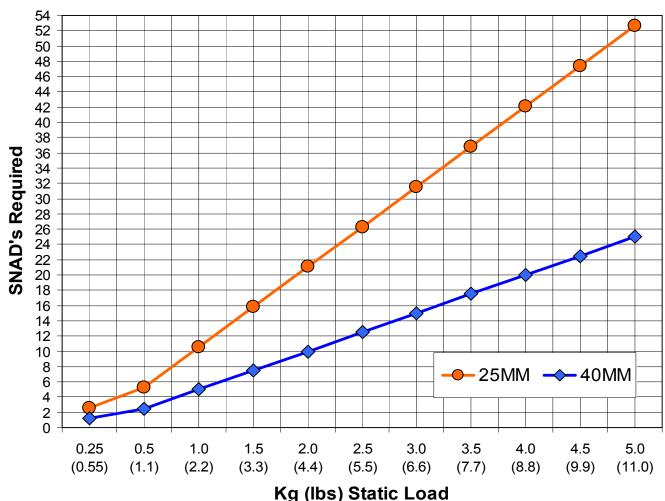
Technical Information – Product Data Sheet

November 2010a

Typical SNAD™ Adhesive Selection Recommendations:



How many SNAD™ adhesive snaps are required for your "Static Shear (Dead Load)" application?



Note: To allow for additional safety, always round up the amount required i.e. 0.25Kg. (0.55 lbs.) = 1.25 (round up to 2 required)

All Static Loads above 5.0 Kg. (11.0 lbs.) uses the following calculation:

25MM Size:

Metric – Kg. \div 0.13 Kg.. = # of SNAD™ required English - 1.00 in. Size: (lbs. \times 16oz.) \div 4.7 oz.. = # of SNAD™ required

40MM Size:

Metric - Kg. ÷ 0.20 Kg. = # of SNAD™ required English - (1.57 in Size: (lbs. × 16oz.) ÷ 7.6 oz. = # of SNAD™ required

YKK Snap Fasteners America Inc. 302 Factory Ave. Lawrenceburg, KY 40342 phone 502-839-6971 or 1-800-786-2561



Technical Information – Product Data Sheet

November 2010a

Typical SNAD™ Product and Adhesive Performance:

							D	ynamic L	oad	Static Load				
							#			9				
Size	Style	Туре	SNAD™ UB	Diameter	Feature	Surface	Tensile	Tensile Shear		o dia any	r Peel	Shear	Tempe Rat	
O126	Ctyle	Турс	Number	Diameter	reature	Area	10110110	Oriodi	1 001	Oricai	Min	Max		
SK-50	Socket	Domed	PG1	40MM	Tape	1256.6 mm²	734 N (165	605 N	187 N	2 N				
	Stud		PG2	(1.57in)	Adhesive	1.95 in² Ìbs)		(136 lbs)	(42 lbs)	(7.6 oz)				
							****	þ	1	Ą	-35°C (-31°F)	75° C (167°F)		
	Socket		QR8	25.4MM	Tape	490.9 mm²	285 N	236 N	98 N	1.3 N				
SK-50	Stud	Flexible	QL7	(1.00 in)	Adhesive	0.76 in²	(64 lbs)	(53 lbs)	(22 lbs)	(4.7 oz)				
Six 00	Socket	TIOXIDIO	QR8	25.4MM	Silicone	na	160 N	236 N	98 N	na				
	Stud		QL7	(1.00 in)	Body	110	(35 lbs)	5 lbs) (53 lbs)	(22 lbs)	i i d				



Technical Information – Product Data Sheet

November 2010a

Typical 3M™, VHB™ Tape Performance Characteristics:

Note: The following technical information and data should be considered representative or typical only and should not be used for specification purposes.

	Dynamic Adhesion Performance										
ЗМ™	90° Peel	Adhesion	Norma	al Tensile	Dynamic Overlap Shear						
VHB™ Tape	N/100 mm	lb./in	kPa	lb./in	kPa	lb./in					
4900	385	22	585	85	480	70					



90° Peel Adhesion - Based on ASTM D3330 -To stainless steel, room temperature, jaw speed 12 in/min (305 mm/min). Average force to remove is measured. 72 hour dwell.



Normal Tensile (T-Block Tensile) - ASTM D-897 - To aluminum, room temperature, 1 in2 (6.45 cm2), jaw speed 2 in/min (50 mm/min.) Peak force to separate is measured. 72 hour dwell.



Dynamic Overlap Shear - ASTM D-1002 - To stainless steel, room temperature, 1 in 2 (6.45 cm2), jaw speed 0.5 in/min (12.7 mm/min.) Peak force to separate is measured. 72 hour dwell

	Static Shear										
Weight (grams) that 1/2 square inch will hold 10,000 minutes (7 days											
	72°F	150°F	200°F	250°F	350°F						
Tape	(22°C)	(66°C)	(93°C)	(121°C)	(177°C)						
4900	1000	500	500	na	na						

Ten	Temperature Tolerance								
Short T	erm	Long Term							
(Minutes,	Hours)	(Days, Weeks)							
۰F	° C	۰F	° C						
300	-149	200	-93						



Static Shear - ASTM D3654 - To stainless steel, tested at various temperatures and gram loadings. 0.5 in2 (3.22 cm2). Will hold listed weight for 10,000 minutes (approximately 7 days). Conversion: 1500 g/0.5 in2 equals 6.6 lb./in2; 500 g/0.5 in2 = 2.2 lb./in2.

Short Term Temperature Tolerance - No change in room temperature dynamic shear properties following 4 hours conditioning at indicated temperature with 100 g/static load. (Represents minutes and hours in a process type temperature exposure).

Long Term Temperature Tolerance - Maximum temperature where tape supports at least 250 g load per 0.5 in 2 in static shear for 10,000 minutes. (Represents continuous exposure for days or weeks).



Technical Information – Product Data Sheet

November 2010a

Additional Typical Performance Characteristics:

Recommended Substrate Applications:

3M™ VHB™ Tapes UL746C Listings - File MH 17478 Category QOQW2 Component - Polymeric Adhesive Systems, Electrical Equipment			
VHB™ Tape	Substrates	Temperature Rating	
Family		Min	Max
4900	Ceramic	-35°C (-31°F)	110°C (230°F)
	Aluminum, galvanized steel, stainless steel, enameled steel, nickel coated ABS, glass (with or without silane coating) PVC, glass/epoxy, PBT, polycarbonate, acrylic/polyurethane paint, polyester paint	-35°C (-31°F)	90° C (194°F)
	ABS	-35°C (-31°F)	75° C (167°F)

3M™, VHB™ Tape – Out Gassing, Dielectric Breakdown Strength, Dielectric Constant, Thermal Conductivity, Resistivity, Water Vapor Transmission Rate (WVTR), Solvent and Fuel Resistance, etc can be reviewed at 3M website http://solutions.3m.com/wps/portal/3M/en US/VHB/Tapes/Document-Center/Technical-Data/

Choose the right SNAD™ adhesive for the substrate: Adhesives must flow onto the substrate surfaces in order to achieve an intimate contact area and allow the molecular force of attraction to develop. The degree of flow of the adhesive onto the substrate is largely determined by the surface energy of the substrate.

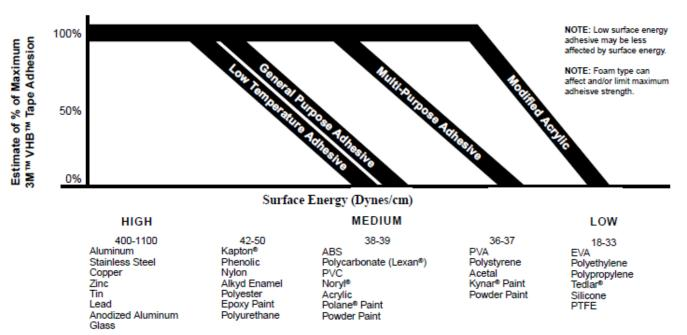


This illustration demonstrates the effect of surface energy on adhesive interfacial contact. High surface energy materials draw the adhesive closer for high bond strength.



Technical Information – Product Data Sheet

November 2010a



Relationship of Adhesion and Surface Energy for 3M™ VHB™ Tape Adhesive Families

NOTES: There are a wide variety of formulations, surfaces, finishes and surface treatments available on substrate materials which can affect adhesion. This chart is intended to provide only a rough estimate of the adhesion levels which can be expected on some common materials relative to a reference surface such as aluminum. Light abrasion of a surface will significantly increase adhesion levels on many materials, except when using tapes 4952/4932.

- ♦ Allow for thermal expansion/contraction: 3M™, VHB™ Tapes can perform well in applications where two bonded surfaces may expand and contract differentially. Assuming good adhesion to the substrates, the tapes can typically tolerate differential movement in the shear plane up to 3 times their thickness.
- Bond Flexibility: While an advantage for many applications where allowing differential movement is a benefit, the tape bonds are typically more flexible than alternative bonding methods. Suitable design modifications or periodic use of rigid fasteners or adhesives may be needed if additional stiffness is required.
- Severe Cold Temperatures: Applications which require performance at severe cold temperatures must be thoroughly evaluated by the user if the intended use will subject the tape product to high impact stresses. A technical bulletin called "3M™ VHB™ Tape Cold Temperature Performance" (70-0707-3991-0) is available for additional information.
- Clean: Most substrates are best prepared by cleaning with a 50:50 mixture of isopropyl alcohol (IPA*) and water prior to applying 3M™, VHB™ Tapes.



Technical Information – Product Data Sheet

November 2010a

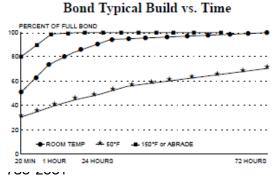
- Exceptions to the general procedure that may require additional surface preparation include:
 - Heavy Oils: A degreaser or solvent-based cleaner may be required to remove heavy oil or grease from a surface and should be followed by cleaning with IPA/water.
 - Abrasion: Abrading a surface; followed by cleaning with IPA/water can remove heavy dirt or oxidation and can increase the surface area to improve adhesion.
 - Adhesion Promoters: Priming a surface can significantly improve initial and ultimate adhesion to many materials such as plastics and paints.
 - Porous surfaces: Most porous and fibered materials such as wood, particleboard, concrete, etc. need to be sealed to provide a unified surface.
 - Unique Materials: Special surface preparation may be needed for glass and glass-like materials, copper and copper containing metals, and plastics or rubber that contain components that migrate (e.g. plasticizers).

Refer to the 3M Technical Bulletin "Surface Preparation for 3M™ VHB™ Tape Applications" for additional details and suggestions. (70-0704-8701-5)

*Note: These cleaner solutions contain greater than 250 g/l of volatile organic compounds (VOC). Please consult your local Air Quality Regulations to be sure the cleaner is compliant. When using solvents, be sure to follow the manufacturer's precautions and directions for use when handling such materials.

- ◆ Pressure: The bond strength is dependent upon the amount of adhesive-to-surface contact developed. Firm application pressure develops better adhesive contact and helps improve bond strength. Typically, good surface contact can be attained by applying enough pressure to insure that the tape experiences approximately 15 psi of (100 kPa) pressure. Either roller or platen pressure can be used. Note that rigid surfaces may require 2 or 3 times that much pressure to make the tape experience 15 psi.
- ◆ Temperature: The ideal application temperature range is 70°F to 100°F (21°C to 38°C). Pressure sensitive adhesives use viscous flow to achieve substrate contact area. Minimum suggested application temperature:
 - 60°F (15°C): 3M™ VHB™ Tapes 4941, 4945 families
- ◆ Time: After application, the bond strength will increase as the adhesive flows onto the surface (also referred to as "wet out"). At room temperature approximately 50% of the ultimate bond strength will be achieved after 20 minutes, 90% after 24 hours and 100% after 72 hours. This flow is faster at higher

YKK Snap Fasteners America Inc. 302 Factory A phone 502-839-6971 or 1-800, 302 July 1 HOUR





Technical Information – Product Data Sheet

November 2010a

temperatures and slower at lower temperatures. The ultimate bond strength can be achieved more quickly (and in some cases the bond strength can be increased) by exposing the bond to elevated temperatures (e.g. 150°F [66°C] for 1 hour). Exposing the bond to elevated temperatures can help provide a better wet out onto the substrates. Abrading the surfaces or the using primers/ adhesion promoters on the surfaces can also have the effect of increasing bond strength and achieving ultimate bond strength more quickly.


Note: Initial tape application onto surfaces at temperatures below the suggested minimums is not recommended because the adhesive becomes too firm to adhere readily. However, once properly applied, low temperature holding is generally satisfactory.

To obtain good performance with all 3M[™], VHB[™] Tapes, it is important to ensure that the surfaces are dry and free of condensed moisture.

Additional SNAD™ Considerations:

Shelf Life: All SNAD™ Adhesive Snaps have a shelf life of 24 months from the date of manufacture when stored at 40°F to 100°F (4°C to 38°C) and 0-95% relative humidity. The optimum storage conditions are 72°F (22°C) and 50% relative humidity. The performance of the adhesive is not projected to change even after, the shelf life expires; however, YKK does suggest that SNAD™ snaps are to be used prior to the shelf life date whenever possible.

The manufacturing date is available on all YKK SNAD™ box labels. The date is typically a 6 digit code, 2 digit month, 2 digit day, and 2 digit year (MMDDYY). It is located on the label bottom line & center position as indicated below.



YKK Snap Fasteners America Inc. 302 Factory Ave. Lawrenceburg, KY 40342 phone 502-839-6971 or 1-800-786-2561



Technical Information – Product Data Sheet

November 2010a

Technical InformationThe technical information, recommendations and other statements contained in this document are

based upon tests or experience that 3M believes are reliable, but the accuracy or completeness of such

information is not guaranteed.

General Information All applications, surface treatments, solvents, paints, sealers, etc. should be thoroughly evaluated by the

user under anticipated use conditions in conjunction with the specific adhesive backed snap component

to be used in the application.

If a bond is too strong or too weak for the application, please contact your YKK Snap Fastener

representative or authorized distributor for information regarding available alternative adhesive component

options

Limited WarrantyYSU warrants the SNAD™ Snap components will be free from defects in materials and workmanship.

YSU makes no other and expressly disclaims any other warranties or representations of any kind, either

express, implied, statutory or otherwise, including but not limited to any warranty of merchantability or

fitness for a particular purpose or use.

Important Notice

The a user is responsible for determining whether the YSU "No Hole" adhesive backed snap component is fit for a particular purpose and suitable for the user's method of application. Please remember that

many factors can affect the use and performance of a YSU product in a particular application. The materials to be bonded with the product, the surface preparation of these materials, the product selected for use, the conditions in which the product is used, and the time and environmental conditions in which the product is expected to perform are among the many factors that can affect the use and performance of a YSU product. Given the variety of factors that can affect the use and the performance of the YSU product, some of which are uniquely within the user's knowledge and control, it is essential that the user evaluate a YSU product to determine whether it is fit for a particular purpose and suitable for the user's

method of application.

Limitation of Remedies And Liability If the YSU "No Hole" adhesive attached snap component is proved to be defective with the warranty

period stated above, THE EXCLUSIVE REMEDY, AT YSU'S OPTION, SHALL BE TO REFUND THE PURCHASE PRICE OF OR TO REPAIR OR REPLACE THE DEFECTIVE YSU "No Hole" snap component. YSU shall not otherwise be liable for the loss or damages, whether direct, indirect, special, incidental, or consequential, regardless of the legal theory asserted, including negligence, warranty, or strict liability.

SNAD™ is a registered trademark of YKK Corporation of America, Mareitta, GA 3M™, VHB™ Tape and Scotch-Brite® are registered trademarks of 3M Co., St. Paul, MN